Taking to the streets understanding cycling & walking through ethnography

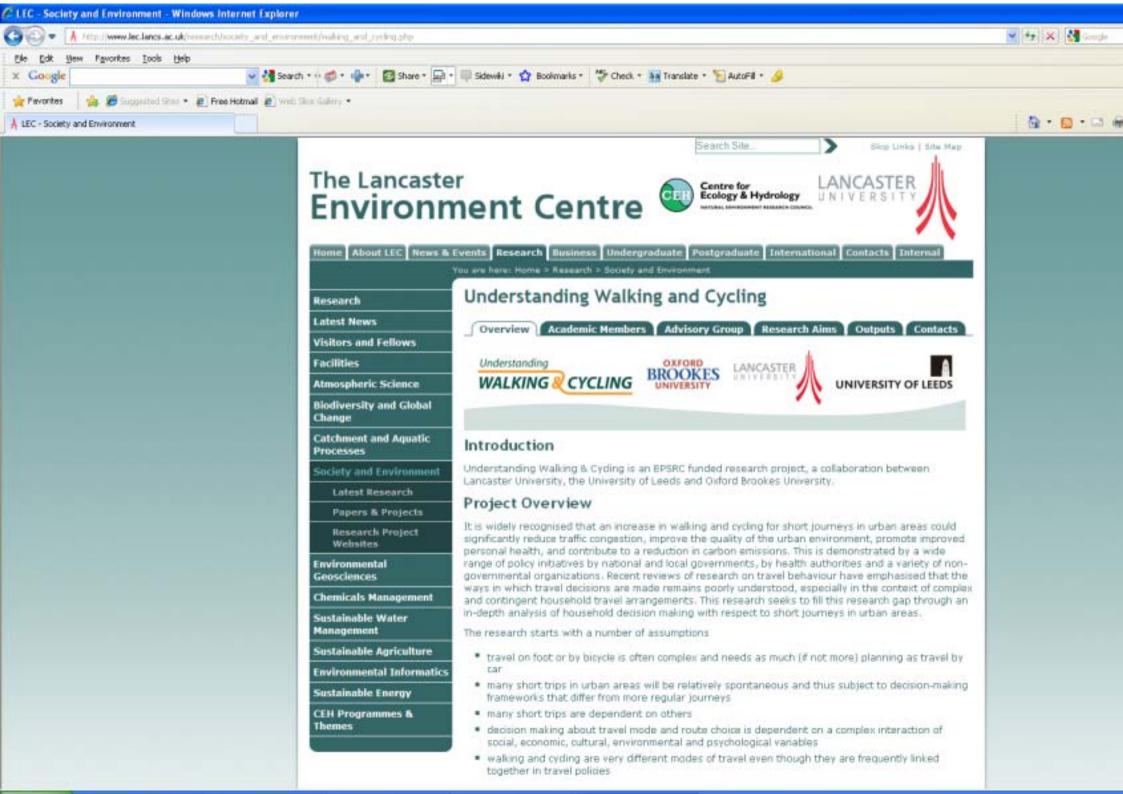
Dr Alison Chisholm, Dr Dave Horton, Dr Griet Scheldeman



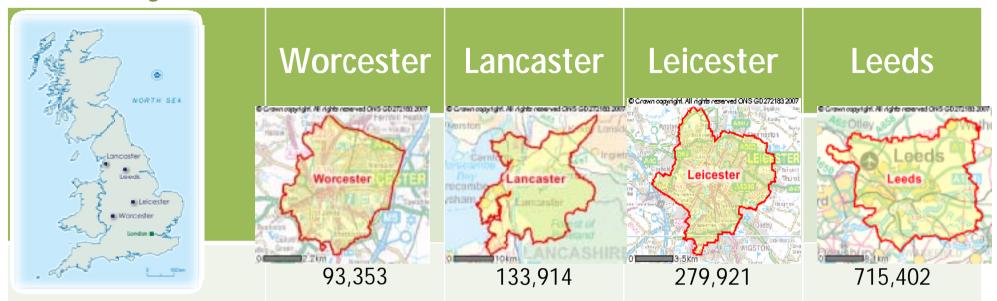








Case study areas



Index of Multiple deprivation **	185	135	23	114
Non-white British ethnic group (Eng ave = 13%)*	6%	5%	39%	11%
Connect2 intervention	Yes	No	Yes	No
Sustainable travel town?	Yes	No	No	No
Cycling Demonstration town?	No	Yes	No	No

*2001 census data

** English Indices of Deprivation 2007 rank of average rank, where 1 is most deprived and 354 least deprived

Qualitative Methods



ethnography

The comparative descriptive analysis of the everyday



go-alongs



household interviews

understanding walking and cycling: through ethnography

• What does it actually take to investigate the role of transport in people's lives?

Where
How
Whatdo we look (at)?









Understanding walking and cycling via household decision-making?




























We find: Lots of data, detail and complexities

But we realize:

• not just about **decision making**:

(How do you choose between walking or cycling, why do you not cycle? Why do you drive?)

• not just about **households**


We need to look at:

the situation, the environment

people are supposed to walk and cycle in.

Understanding walking and cycling in situ & in practice





existing conditions

off the roads ...



on the roads ...



and then there's the traffic



where are we now?

- Lancaster
- Worcester
- Leicester
- Leeds

moving towards a

critical ethnography?

























